# Learn to Speak Fluent Tagalog Filipino: A Comprehensive Guide to the National Language of the Philippines

#### to Tagalog Filipino

Tagalog Filipino is the national language of the Philippines, spoken by over 100 million people worldwide. It is an Austronesian language, belonging to the same language family as Indonesian, Malay, and Hawaiian.



Intermediate Tagalog: Learn to Speak Fluent Tagalog (Filipino), the National Language of the Philippines (Downloadable material included) by Joi Barrios

4.6 out of 5

Language : English

File size : 9778 KB

Text-to-Speech : Enabled

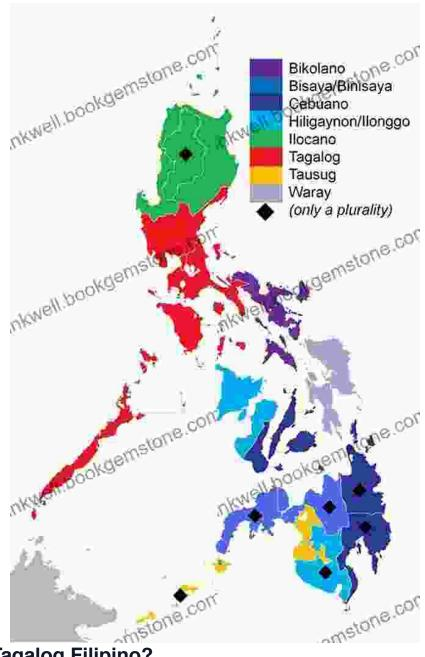
Screen Reader : Supported

Enhanced typesetting : Enabled

Print length : 476 pages



Tagalog Filipino is a vibrant and expressive language, rich in history and culture. It is the language of government, education, media, and everyday life in the Philippines.



Why Learn Tagalog Filipino?

Learning Tagalog Filipino offers a wealth of benefits:

Connect with Filipino culture: Tagalog Filipino is the key to unlocking the rich cultural heritage of the Philippines. By learning the language, you gain a deeper understanding of Filipino traditions, customs, and beliefs.

- Enhance career opportunities: Tagalog Filipino is a sought-after language in many industries, including business, tourism, and healthcare. Proficiency in the language can open doors to new career opportunities in the Philippines and beyond.
- Travel with ease: Travelling to the Philippines? Speaking Tagalog
   Filipino will enhance your experience, allowing you to communicate
   with locals and immerse yourself in the local culture.
- Brain training: Learning a new language like Tagalog Filipino stimulates the brain, improving cognitive skills and memory.

#### **Getting Started**

Embarking on your journey to Tagalog Filipino fluency requires a structured and consistent approach. Here are a few tips to get you started:

- Immerse yourself: Surround yourself with Tagalog Filipino as much as possible. Listen to Filipino music, watch Filipino movies and TV shows, and read Filipino books and articles.
- Find a tutor or language partner: A qualified tutor or a native Filipino speaker can guide your learning, provide feedback, and help you practice speaking.
- Utilize learning resources: Take advantage of online courses,
   language apps, and textbooks to supplement your learning.
- Practice regularly: Consistent practice is key to fluency. Set aside dedicated time each day to study and practice Tagalog Filipino.

## **Essential Grammar and Vocabulary**

To build a solid foundation in Tagalog Filipino, it is important to grasp the core grammar rules and acquire a foundation in vocabulary.

#### Grammar

Tagalog Filipino grammar is relatively straightforward compared to many other languages. It follows a subject-verb-object structure, and there are no verb conjugations based on person or number.

Some key grammar points to remember:

- Nouns do not have grammatical gender.
- Plurals are formed by adding the suffix "-ng" to the noun.
- Adjectives come after the nouns they modify.
- There are two types of verbs: action verbs and state verbs.

## Vocabulary

Expanding your vocabulary is crucial for fluency. Start by learning basic words and phrases related to everyday topics such as greetings, numbers, food, and family.

Here is a sample of essential Tagalog Filipino vocabulary:

Tagalog Filipino	English Translation
Magandang umaga	Good morning
Magandang hapon	Good afternoon
Magandang gabi	Good evening

Isa	One
Dalawa	Two
Tatlo	Three
Apam	Rice
Ulam	Dish
Tatay	Father
Nanay	Mother

#### **Pronunciation**

Tagalog Filipino pronunciation is generally straightforward. Most words are pronounced as they are spelled, with a few exceptions.

Here are some important pronunciation rules:

- The letter "e" is pronounced like the "e" in "egg".
- The letter "i" is pronounced like the "i" in "pit".
- The letter "o" is pronounced like the "o" in "boat".
- The letter "u" is pronounced like the "oo" in "boot".
- Consonant clusters are pronounced clearly and distinctly.

To improve your pronunciation, it is helpful to listen to native speakers and practice speaking.

#### **Conversation and Phrases**

Engaging in conversations is a vital part of becoming fluent in Tagalog Filipino. Here are some common phrases to get you started:

- Greetings: Kumusta ka? (How are you?)
- s: Ako si [name] (I am [name]).
- Asking for directions: Paano pumunta sa [place]? (How do I get to [place]?)
- Ordering food: Gusto ko ng [dish] (I would like the [dish]).
- Making requests: Pwede bang [request]? (Can you please [request]?)

As you progress in your learning, you will expand your vocabulary and become more comfortable with conversation.

## **Resources for Learning Tagalog Filipino**

There are a plethora of resources available to assist you in your Tagalog Filipino learning journey:

- Online courses: Platforms like Duolingo, Babbel, and Rosetta Stone offer structured online courses for learning Tagalog Filipino.
- Language apps: Apps like Drops, Busuu, and HelloTalk provide bitesized lessons and interactive exercises.
- Textbooks: Traditional textbooks provide a comprehensive overview of Tagalog Filipino grammar, vocabulary, and pronunciation.
- Tutors and language partners: Finding a qualified tutor or a native Filipino speaker can provide personalized guidance and conversational practice.

 Immersion programs: Travelling to the Philippines and immersing yourself in the culture is an immersive way to learn Tagalog Filipino.


Embarking on the journey to learn Tagalog Filipino is a rewarding endeavor. With dedication, consistency, and the right resources, you can achieve fluency and unlock the vibrant world of Filipino language and culture. Embrace the learning process, enjoy the journey, and celebrate your progress along the way.



Intermediate Tagalog: Learn to Speak Fluent Tagalog (Filipino), the National Language of the Philippines (Downloadable material included) by Joi Barrios


★★★★★ 4.6 out of 5
Language : English
File size : 9778 KB
Text-to-Speech : Enabled
Screen Reader : Supported
Enhanced typesetting : Enabled
Print length : 476 pages





# Matilda Plantagenet and Her Sisters: Gender and Power in the Premodern World

The lives of Matilda Plantagenet and her sisters offer a fascinating glimpse into the complex world of gender and power in the premodern world. As the daughters of one of the...



# **Traveller Tales: Closing the Circle in Turkmenistan and Iran**

In the summer of 2022, I embarked on a life-changing journey through two of Central Asia's most enigmatic countries: Turkmenistan...